
KIDS SOFT SEATING:

22.5° Bench + Chair





CONSTRUCTION & FEATURES:

- Soft seating creates a welcoming and comfortable environment by establishing islands of quiet and calm where creativity, collaboration, and socialization can flow naturally.
- Adding flexible seating to your spaces increases a user's sensory experience, shown to improve calmness, focus, and reduce tension. By creating space where humans of all ages can relax, you foster positive attitudes and encourage learning.
- One-third smaller than standard modular seating, kids soft seating is suggested for K-5 age range.
 Seat heights are 15" on all units.
- Coordinates with other kids soft seating pieces to configure as circular, straight, or serpentine
 arrangements.
- Top stitched sewing details in upholstery. Textiles available through graded-in fabric program, or COM by approval. Includes aluminum legs.
- Available with optional integrated electrical USB and 110v outlets.
- Manufactured in the USA from commercial grade $\mbox{\em 34}"$ plywood and hardwoods.
- Tables feature 1" MDF core with a variety of HPL laminate and edge band options.
- Twelve year limited warranty on seating and five years for table versions.

AVAILABLE UPGRADES:



Two or more fabrics



HPL Table Top



Power Add-On



Mobility Package



Tablet Arm Add-On



CAL 133 Compliance



Moisture Barrier

PRODUCT LINE:

Kids 22.5° Bench 8000B



 $15"\text{H}\times26.8"\text{W}\times24.5"\text{D}$ • 30 lbs

Kids 22.5° Inside Chair - Left Arm

8000CIBLH

Kids 22.5° Table

 $12.8"H\times26.8"W\times24.5"D$ • 39 lbs



Kids 22.5° Outside Chair - Armless 8000COB



 $29"H \times 26.8"W \times 24.5"D \cdot 43 lbs$

Kids 22.5° Inside Chair - Armless 8000CTB



29"H \times 26.8"W \times 24.5"D • 41 lbs

Kids 22.5° Outside Chair - Right Arm 8000COBRH



29"H × 30.1"W × 24.5"D • 56 lbs

Kids 22.5° Inside Chair - Right Arm 8000CIBRH



 $29"H \times 30.1"W \times 24.5"D \bullet 56 lbs$

Kids 22.5° Outside Chair - Left Arm 8000COBLH



29"H × 30.1"W × 24.5"D • 56 lbs

ACCESSORY OPTIONS:

Mobility Package

29"H × 30.1"W × 24.5"D • 56 lbs

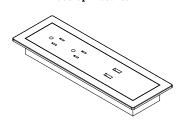


Tablet Arm

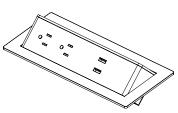


POWER OPTIONS:

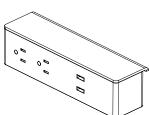
Face-Up Electrical



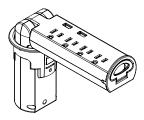
Pop-Up Electrical



Under Seat Electrical



Pop-Up Grommet Electrical



FABRIC OPTIONS:



We partner with several top textile manufacturers to offer you a wide array of fabric choices. A full list of graded-in fabrics is available at moorecoinc.com/price-quides. COM fabrics available on approval.

VIEW FABRIC GUIDE

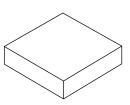


TABLE TOP OPTIONS:

View all our extensive laminate and edge band collection at moorecoinc.com/ materials. We offer a variety of options to fit any environment or style. Contact your sales representative for lead times and availability.

VIEW TABLE OPTIONS

