
# **MODULAR SOFT SEATING:**

100RECC

45° Curve



# **CONSTRUCTION & FEATURES:**

- Soft seating creates a welcoming and comfortable environment by establishing islands of quiet and calm where creativity, collaboration, and socialization can flow naturally.
- Adding flexible seating to your spaces increases a user's sensory experience, shown to improve calmness, focus, and reduce tension. By creating space where humans of all ages can relax, you foster positive attitudes and encourage learning.
- Top stitched sewing details in upholstery. Textiles available through graded-in fabric program, or COM by approval. Includes aluminum legs.
- Available with optional integrated electrical USB and 110v outlets.
- Manufactured in the USA from commercial grade ¾" plywood and hardwoods. Seats are 18-½"H
  on all units.
- Tables feature 1" MDF core with a variety of HPL laminate and edge band options.
- Twelve year limited warranty on seating and five years for table versions.
- Prop 65 and CAL 117-2013 compliant. 400 lb. capacity.
- · SCS Indoor Advantage Gold Certified.

### **AVAILABLE UPGRADES:**



Two or more fabrics



HPL Table Top



Power Add-On



Mobility Package



Tablet Arm Add-On



CAL 133 Compliance



Moisture Barrier

#### PRODUCT LINE:

45° Bench 4000B



 $18.5"\text{H}\times45"\text{W}\times29.5"\text{D}$  • 54 lbs

45° Inside Chair - Left Arm 4000CIBLH



34.5"H × 49"W × 29.5"D • 82 lbs

45° Table 4000T



 $16"H \times 45"W \times 29.5"D \bullet 65 lbs$ 

45° Outside Chair - Armless 4000COB



34.5"H × 45"W × 29.5"D • 80 lbs

### 45° Inside Chair - Armless



 $34.5\text{"H}\times45\text{"W}\times29.5\text{"D}$  • 72 lbs

45° Outside Chair – Right Arm 4000COBRH



34.5"H × 49"W × 29.5"D • 90 lbs

45° Inside Chair – Right Arm 4000CIBRH



34.5"H × 49"W × 29.5"D • 82 lbs

45° Outside Chair - Left Arm 4000COBLH



34.5"H × 49"W × 29.5"D • 90 lbs

#### **ACCESSORY OPTIONS:**

**Mobility Package** 

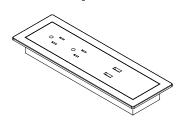


Tablet Arm

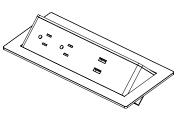


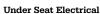
## **POWER OPTIONS:**

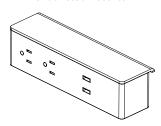
Face-Up Electrical



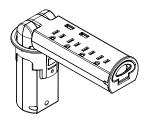
Pop-Up Electrical








**Pop-Up Grommet Electrical** 

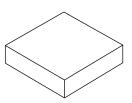


#### **FABRIC OPTIONS:**



We partner with several top textile manufacturers to offer you a wide array of fabric choices. A full list of graded-in fabrics is available at moorecoinc.com/price-quides. COM fabrics available on approval.

VIEW FABRIC GUIDE



**TABLE TOP OPTIONS:** 

View all our extensive laminate and edge band collection at moorecoinc.com/ materials. We offer a variety of options to fit any environment or style. Contact your sales representative for lead times and availability.

VIEW TABLE OPTIONS

